Summary

Topic Description	Results	Comparison
A cademic preparation	98%	96% Washington Elementary School District
District Climate	94%	89% Washington Elementary School District
Parentengagement	98%	97% Washington Elementary School District

Safety and behaviond behehavio

Academic p

Ú

District Climate

Your average



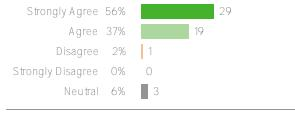
District average: 89% Washington Elementary School District

How did people respond?

Parentengagement

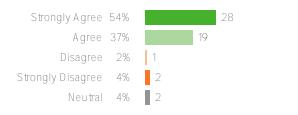






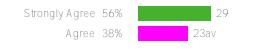
Favorable: 98%

Q.2: I am kept informed about activities like after school programs, parent workshops and other events.



Favorable: 94%

Q.3: My child's teachers are available to discuss my child's learning needs with me.



Favorable: 100%

Safety and behavior

Your average



District average: 85% Washington Elementary School District

How did people respond?



School Fit

 Your average

 100%

 53 responses

 How did people respond?

 $\ensuremath{\mathbb{Q}}\xspace.1$: Given your child's cultural background, how good

a fit is his/her school?

Extremely Good	44%	23
Quite Good	38%	20
Slightly Good	0%	0
NotGood AtAll	0%	0
SomewhatGood	17%	9

Favorable: 100%

Soc^aial A wareness

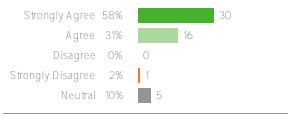
Your average



District average: 96% Washington Elementary School District

How did people respond?

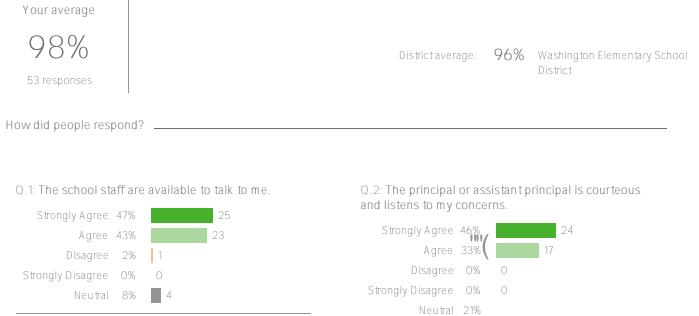
Q.1: Adults in this school are good examples of how we should treat each other (like respect, responsibility, and fairness).



Favorable: 98%

Stud

Supportive Relationships



Favorable: 98%

Favorable: 100%

Background Questions

How did people respond?

Q.1: What is your child's race or ethnicity?

